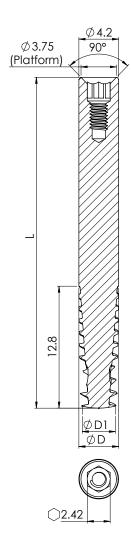
CHALLENGE SERIES | ZYGOMATIC™



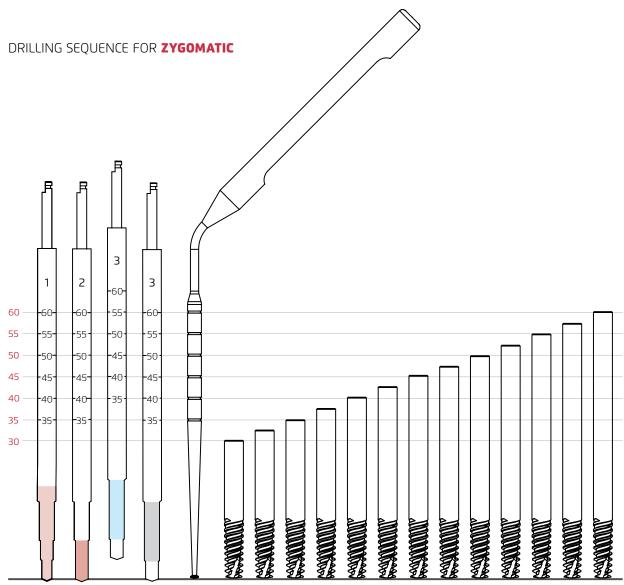
BONE TYPES	Zygomatic Region	
PROSTHETICS PLATFORM	Internal Hex	
DESIGN FEATURES	 Threaded portion: 13mm length Condensing Variable Threads Design Apically Tapered Threads and Tapered Core Body Double thread with Large Step Double Flutes Long Machined Surface "Neck" 	
CLINICAL BENEFITS	 For Zygomatic region of the atrophic Maxilla Self Tapping High Primary Stability Reduce adherence of Perio-Pathogens = reduces the chance for inflammation 	

ORDERING INFORMATION

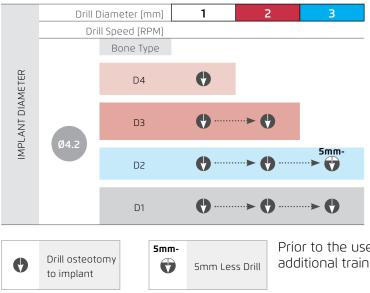
Ø D (mm)	Ø D1 (mm)	L (mm)	Ref. No
4.2	3.5	30	NM-F4430
		32.5	NM-F4432
		35	NM-F4435
		37.5	NM-F4437
		40	NM-F4440
		42.5	NM-F4442
		45	NM-F4445
		47.5	NM-F4447
		50	NM-F4450
		52.5	NM-F4452
		55	NM-F4455
		57.5	NM-F4457
		60	NM-F4460
Cover Screw Included with all implants			s 👕 NM-55023



CHALLENGE SERIES | ZYGOMATIC™



RECOMMENDED STEP DRILL PROTOCOL



Prior to the use of Zygomatic implants in the Zygoma region, additional training is recommended.



norismedical.com